


RS-485 Remote I/O Modules



Introduction _

The I-7051 offers 16 channels for digital input, catering for both dry and wet contact, with an effective distance for dry contact of up to 500 meters. All channels not only feature Photocouple isolation, but can also be used as 16-bit counters. The I-7051D has 16 LED indicators that can be used to monitor the status of the digital input channels. 4 kV ESD protection and 3750 VDC intra-module isolation are standard. The M-7051 has the same hardware specifications as the I-7051, but provides additional support for the Modbus RTU protocol as well as the DCON protocol.

System Specifications .

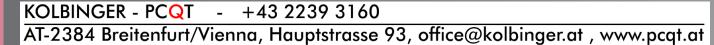
Model	I-7051	I-7051D	M-7051	M-7051D	
Communication					
Interface	RS-485				
Bias Resistor	No (Usually supplied by the RS-485 Master. Alternatively, add a tM-SG4 or SG-785.)				
Format	(N, 8, 1) (N, 8, 2) (E, 8, 1) (O, 8, 1)				
Baud Rate	1200 to 115200 bps				
Protocol	DCON	DCON Modbus F		TU, DCON	
Dual Watchdog	Yes, Module (1.6 Seconds), Co	ommunication (Programmable)	
LED Indicators/Display					
System LED Indicator	Yes, 1 as Power/Communication Indicator				
I/O LED Indicators	-	Yes, 16 LEDs as Digital Input Indicators	-	Yes, 16 LEDs as Digital Input Indicators	
7-segment LED Display	-				
Isolation					
Intra-module Isolation, Field-to-Logic	3750 VDC				
EMS Protection	EMS Protection				
ESD (IEC 61000-4-2)	±4 kV Contact for each Terminal				
L3D (ILC 01000-4-2)	±8 kV Air for Random Point				
EFT (IEC 61000-4-4)	±4 kV for Power Line				
Surge (IEC 61000-4-5)	±3 kV for Power Line				
Power	Power				
Reverse Polarity Protection	Yes				
Input Range	+10 ~ +30 VDC				
Consumption	0.3 W	1.1 W	0.3 W	1.1 W	
Mechanical					
Dimensions (L x W x H)	123 mm x 72 mm x 35 mm				
Installation	DIN-Rail or Wall Mounting				
Environment					
Operating Temperature	-25 to +75°C				
Storage Temperature	-40 to +85°C				
Humidity	10 to 95% RH, Non-condensing				

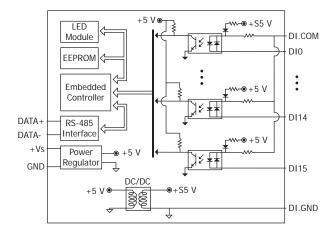
Applications

Building Automation, Factory Automation, Machine Automation, Remote Maintenance, Remote Diagnosis, Testing Equipment.

I/O Specifications _

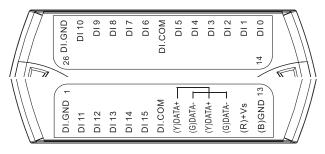
Model		I-7051	I-7051D	M-7051	M-7051D
Digital Input/Counter					
Channels		16			
Туре	Dry Contact	Source			
	Wet Contact	Sink/Source			
Wet Con-	ON Voltage Level	+10 ~ 50 V	DC		
tact	OFF Voltage Level	+4 VDC Max	κ.		
	ON Voltage Level	Close to GN	D		
Dry Con- tact	OFF Voltage Level	Open			
	Effective Distance for Dry Contact	500 m Max.			
	Max. Count	65535 (16-l	oit)		
Counters	Max. Input Frequency	100 Hz			
	Min. Pulse Width	5 ms			
Input Impedance		10 kΩ			
Channel-to-Channel Isolation		-			
Overvoltage Protection		±70 V _{DC}			



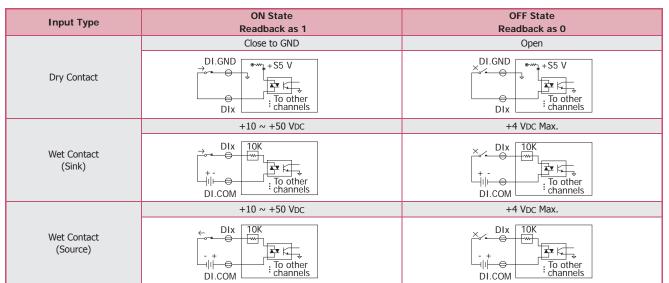


Internal I/O Structure _

Pin Assignments



Wire Connections



Ordering Information —

I-7051 CR	16-channel Isolated Digital Input Module using the DCON Protocol (Blue Cover) (RoHS)	
I-7051-G CR	16-channel Isolated Digital Input Module using the DCON Protocol (Gray Cover) (RoHS)	
I-7051D CR	I-7051 with LED Display (Blue Cover) (RoHS)	
I-7051D-G CR	I-7051-G with LED Display (Gray Cover) (RoHS)	
M-7051-G CR	16-channel Isolated Digital Input Module using the DCON and Modbus Protocols (Gray Cover) (RoHS)	
M-7051D-G CR	M-7051-G with LED Display (Gray Cover) (RoHS)	

Accessories _

tM	-7520U CR	RS-232 to RS-485 Converter (RoHS)	
tM	-7561 CR	USB to RS-485 Converter (RoHS)	
tM	-SG4 CR	RS-485 Bias and Termination Resistor Module (RoHS)	

	I-7514U CR	4-channel RS-485 Hub (RoHS)
2	SG-770 CR	7-channel Differential or 14-channel Single-ended Surge Protector (RoHS)
	SG-3000 Series	Signal Conditioning Modules for Thermocouple, RTD, DC Voltage, DC Current and Power Input Transformers

KOLBINGER - PCQT - +43 2239 3160 AT-2384 Breitenfurt/Vienna, Hauptstrasse 93, office@kolbinger.at , www.pcqt.at